2025/05/23 09:47 1/5 Pricebook version 3

Pricebook version 3

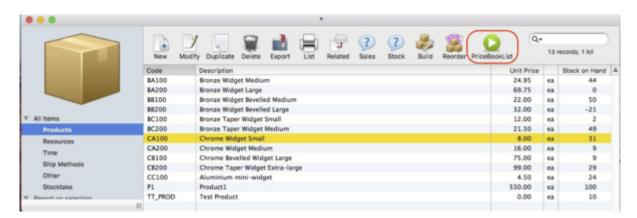
Requires: Moneyworks v8

What it does

This Moneyworks script allows you to record and use a set of prices for each product or a group of products for each of your customers or a group of customers. Prices can include price breaks for different quantities.

Setup and Installation

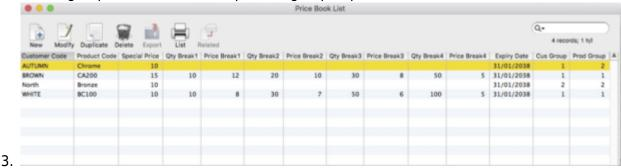
• Double-click the script supplied by Sustainable Solutions. Once it is installed, PriceBookList icon will be appear in toolbar of the Product table. To open Product table **Show>Product**



- If you have prices based on Customer group and Product group:
 - Record the customer group code in Name.Category4 field
 - Record the Product group code in the Product.Category1 field.

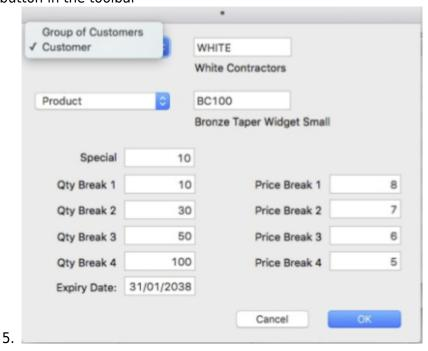
Viewing and Setting prices

- Show the product list by choosing Show > Products
- 2. Click the **PriceBookList** button in the toolbar. You can see all the prices set for each customer/group of customers for a product/group of products in the list.



Last update: 2019/11/26 20:27

4. Click the **New** button in the toolbar



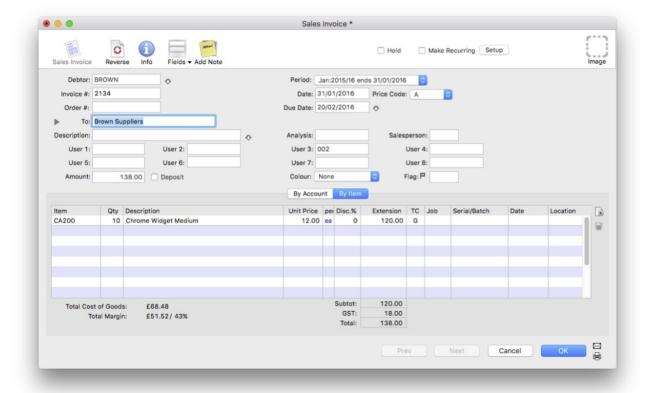
- 6. Select **Customer** for customer code and **Group of Customer** for customer group code.
- 7. Select **Product** for product code and **Group of Products** for a product group code.
- 8. You'll be alerted if you enter an invalid customer/product code.
- 9. You only have to fill in a **Special price**. Other fields are optional
- 10. If there is no expiry date for the special prices, enter a date well into the future (e.g. 1/1/50) else it will take defaut future date. You can't leave it blank.
- 11. You will get an alert if the record is already in the price book. You can choose to delete or edit or print the record.
- 12. Avoid using "Duplicate" option. This creates duplicated record but if you don't change the record(name and item), it will create same record in pricebook data. In that case, script will not update price from pricebook because of conflict.

Using special prices

• There is nothing special you have to do. When entering a sales order or Quotes or invoices, when you select a combination of customer and product that has special pricing, that pricing will be used. See the previous report example: customer "BSUPP" has a price of \$20 for the product BA100. The price is inserted automatically.

http://docs.sussol.net/ Printed on 2025/05/23 09:47

2025/05/23 09:47 3/5 Pricebook version 3

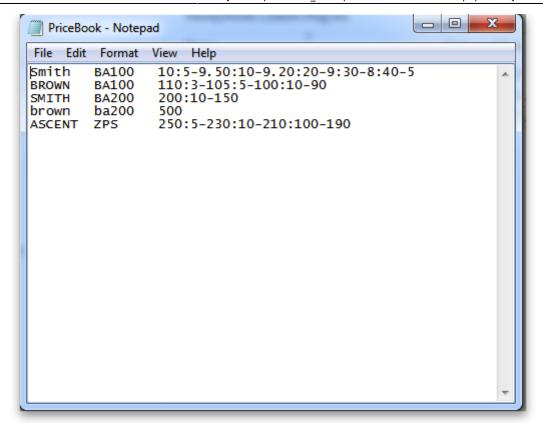


• If the quantity was increased to above a price break level, the price is updated to the relevant price you've specified.

Importing prices in bulk

- If you have a lot of prices to be uploaded into Moneyworks at once, you can import them from text file in following format.
- To import Command>Import PriceBook
- Select prices text file and click on Open
- · Test file format
 - 4 columns separated by tabs (press the tab key, not the space bar)
 - customer/customer Group code
 - item/Item Group code
 - special price(s) for use when this product is supplied to this customer
 - Expiry Date. It can be blank, if there is no expiry data. Moneyworks will assign future date
 - Format of price breaks
 - a colon between qty-price pairs
 - a hyphen between qty and price
 - So in the example below the customer SMITH will pay for item BA100
 - \$10 if the quantity is less than 5
 - \$9.50 if the quantity is greater than or equal to 5
 - \$9.20 if the quantity is greater than or equal to 10
 - etc.

Last update: 2019/11/26 20:27



Important Caveats

If you change the product or name code of an item, the special pricing information will be lost. You will have to re-enter the information for any customer/item combinations that are affected.

Technical information

This script uses Moneyworks' user2 table to store information

Field	Data stored
	concatenated Name SequenceNumber/Name group Code plus product SequenceNumber/product group code
Text1	Name Code/Name group Code
Text2	Product Code/Product group Code
Text	The special price(s) of the item along with the price breaks in format special_price;pricebreak1-specialprice1;pricebreak2-specialprice2;etc
Date1	The expiry date of the price. Set to 1/1/2040 if you don't want the item to expire

From:

http://docs.sussol.net/ - Sussol Docs

Permanent link:

http://docs.sussol.net/doku.php/moneyworks:pricebook v3

Last update: 2019/11/26 20:27



http://docs.sussol.net/ Printed on 2025/05/23 09:47